Q3/2014

Manpower Employment Outlook Survey India

A Manpower Research Report



Manpower Employment Outlook Survey India	+
	T
Contents	
India Employment Outlook Regional Comparisons Sector Comparisons	1
Global Employment Outlook International Comparisons – Asia Pacific International Comparisons – Americas International Comparisons – EMEA	8
About the Survey	19
About ManpowerGroup™	

India Employment Outlook

The Manpower
Employment Outlook
Survey for the third quarter
2014 was conducted
by interviewing a
representative sample of
5,389 employers in India.
All survey participants
were asked, "How do you
anticipate total employment
at your location to change
in the three months to the
end of September 2014 as
compared to the current
quarter?"

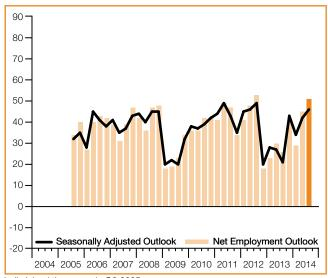
Indian employers report dynamic hiring plans for 3Q 2014. With 53% of employers expecting to increase staffing levels, 2% anticipating a decrease and 28% forecasting no change, the resulting Net Employment Outlook stands at +51%.

Once the data is adjusted to allow for seasonal variation, the Outlook stands at +46%. Hiring intentions are 4 percentage points stronger when compared with the previous quarter and improve by 25 percentage points year-over-year.

Throughout this report, we use the term "Net Employment Outlook." This figure is derived by taking the percentage of employers anticipating total employment to increase and subtracting from this the percentage expecting to see a decrease in employment at their location in the next quarter. The result of this calculation is the Net Employment Outlook.

From this point forward, all data discussed in the commentary is seasonally adjusted, unless stated otherwise.

	Increase	Decrease	No Change	Don't Know	Net Employment Outlook	Seasonally Adjusted
	%	%	%	%	%	%
3rd Quarter 2014	53	2	28	17	+51	+46
2nd Quarter 2014	46	1	40	13	+45	+41
1st Quarter 2014	30	1	49	20	+29	+37
4th Quarter 2013	41	1	48	10	+40	+42
3rd Quarter 2013	26	0	54	20	+26	+18



India joined the survey in Q3 2005.

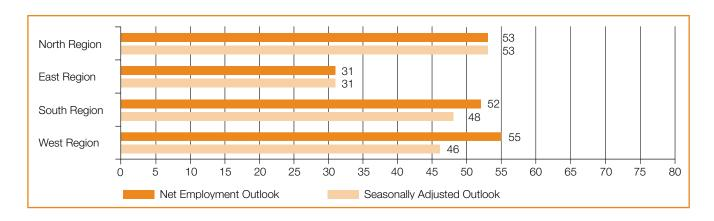
Regional Comparisons

Employers in all four regions expect to increase payrolls during 3Q 2014. The strongest labor market is forecast by employers in the North, reporting a Net Employment Outlook of +53%. Bullish hiring intentions are also evident in Outlooks of +48% and +46% for the South and the West, respectively. Meanwhile, employers in the East anticipate prosperous hiring activity with an Outlook of +31%.

Hiring prospects strengthen in all four regions when compared with 2Q 2014. The most noteworthy Outlook

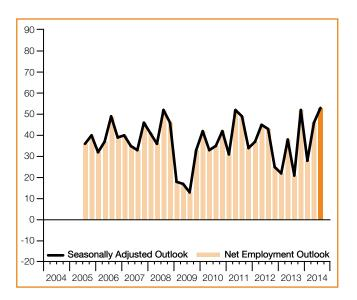
increase of 7 percentage points is reported in the North, while the Outlook for the East is 3 percentage points stronger. Employers in both the South and the West report improvements of 2 percentage points.

Year-over-year, the Outlook also strengthens in all four regions. Sharp improvements of 32 percentage points are reported by employers in both the North and the West. The Outlook for the South is 18 percentage points stronger and an increase of 7 percentage points is reported in the East.



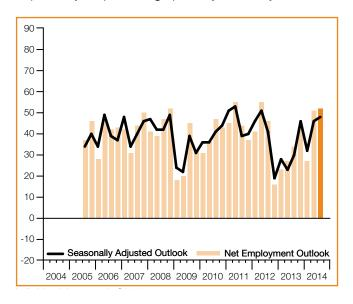
North

Job seekers can expect the strongest hiring activity since the survey began in 3Q 2005, according to employers who report a Net Employment Outlook of +53% for the July-September time frame. Hiring prospects are 7 percentage points stronger when compared with the previous quarter and improve by 32 percentage points year-over-year.



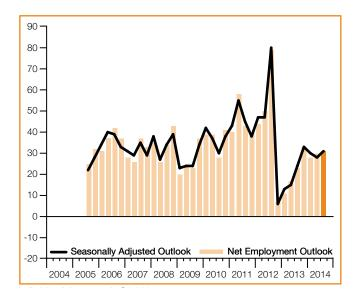
South

The strongest labor market since 2Q 2012 is anticipated in the next three months with employers reporting a Net Employment Outlook of +48%. Hiring intentions are 2 percentage points stronger quarter-over-quarter and improve by 18 percentage points year-over-year.



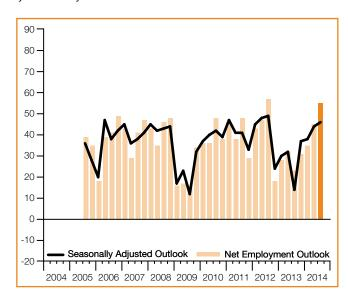
East

Employers forecast a brisk hiring pace in the coming quarter with a Net Employment Outlook of +31%. The Outlook improves by 3 and 7 percentage points quarter-over-quarter and year-over-year, respectively.



West

With a Net Employment Outlook of +46% employers anticipate a vigorous hiring pace in 3Q 2014. Hiring plans strengthen by 2 percentage points when compared with the previous quarter and are 32 percentage points stronger year-over-year.

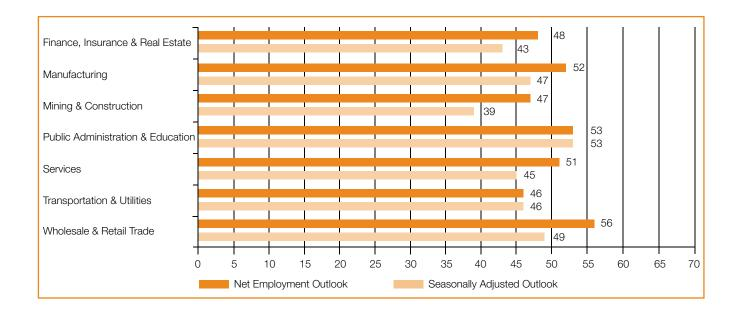


Sector Comparisons

Payrolls are expected to grow in all seven industry sectors during the upcoming quarter. Employers in the Public Administration & Education sector report the most optimistic hiring intentions with a Net Employment Outlook of +53%. Bullish hiring plans are also evident in the Wholesale & Retail Trade sector with an Outlook of +49%, and in the Manufacturing sector where the Outlook stands at +47%. Transportation & Utilities sector employers forecast a booming labor market, reporting an Outlook of +46%, while Outlooks stand at +45% and +43% in the Services sector and the Finance, Insurance & Real Estate sector, respectively.

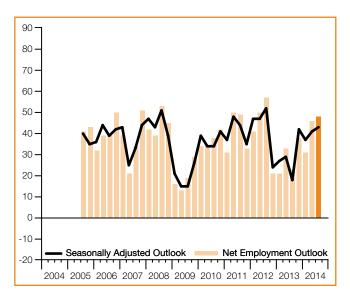
Employers in five of the seven industry sectors report stronger hiring intentions when compared with the previous quarter. The most noteworthy improvement of 13 percentage points is reported in the Public Administration & Education sector. Elsewhere, the Manufacturing sector Outlook is 7 percentage points stronger and an increase of 4 percentage points is reported by Mining & Construction sector employers. Meanwhile, hiring plans weaken in two sectors, most notably by 7 percentage points in the Transportation & Utilities sector.

Hiring prospects improve in all seven industry sectors year-over-year. The Public Administration & Education sector Outlook is 34 percentage points stronger while Outlooks improve by 26 and 25 percentage points in the Manufacturing sector and the Finance, Insurance & Real Estate sector, respectively. Employers report increases of 24 percentage points in three sectors – the Mining & Construction sector, the Transportation & Utilities sector and the Wholesale & Retail Trade sector.



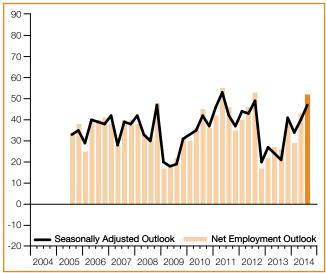
Finance, Insurance & Real Estate

Job seekers can expect a dynamic labor market in the coming quarter with employers reporting a Net Employment Outlook of +43%. Hiring plans improve by 2 percentage points when compared with the previous quarter and are 25 percentage points stronger year-over-year.



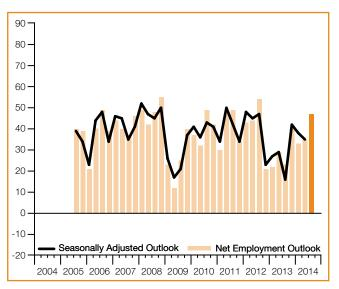
Manufacturing

A vigorous hiring pace is expected in the July-September time frame with employers reporting a Net Employment Outlook of +47%. Hiring prospects are 7 percentage points stronger quarter-over-quarter and improve by a steep margin of 26 percentage points when compared with 3Q 2013.



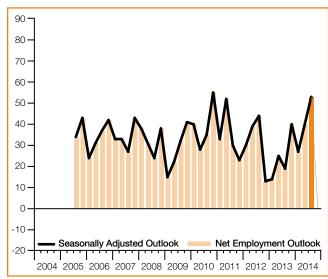
Mining & Construction

Job seekers can expect a bright hiring climate in the forthcoming quarter, according to employers who report a Net Employment Outlook of +39%. The Outlook is 4 percentage points stronger when compared with the previous quarter and improves by 24 percentage points year-over-year.



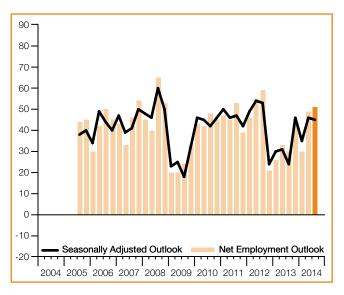
Public Administration & Education

With a Net Employment Outlook for 3Q 2014 of +53%, employers report the most optimistic hiring prospects since 4Q 2010. Hiring intentions are 13 percentage points stronger quarter-over-quarter and improve by 34 percentage points year-over-year.



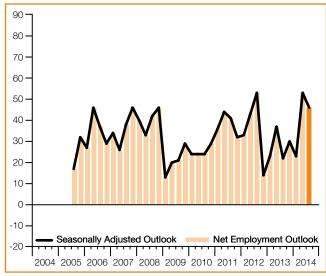
Services

Booming hiring activity is forecast for the next three months with employers reporting a Net Employment Outlook of +45%. Hiring plans remain relatively stable quarter-over-quarter and are 21 percentage points stronger when compared with 3Q 2013.



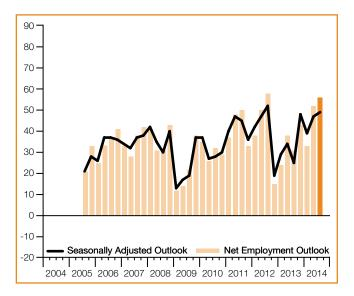
Transportation & Utilities

Employers report bullish hiring intentions for 3Q 2014 with a Net Employment Outlook of +46%. However, the Outlook declines by 7 percentage points when compared with the previous quarter. Year-over-year, hiring prospects are 24 percentage points stronger.



Wholesale & Retail Trade

A vigorous hiring pace is anticipated for the coming quarter, with employers reporting a Net Employment Outlook of +49%. Hiring prospects improve by 2 percentage points quarter-over-quarter and are 24 percentage points stronger year-over-year.

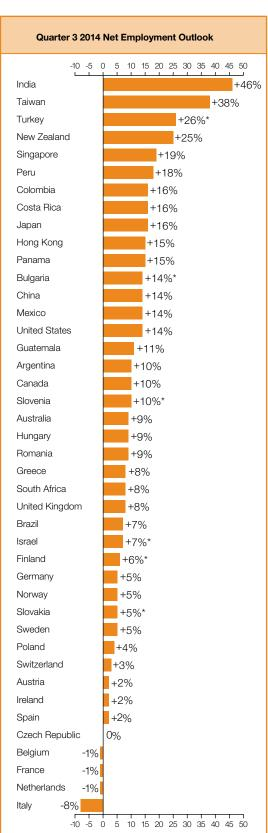


Global Employment Outlook

	Quarter 3 2014	Qtr on Qtr Change Q2 2014 to Q3 2014	Yr on Yr Change Q3 2013 to Q3 2014				
	%						
Americas							
Argentina	8 (10) ¹	-2 (3) ¹	1 (1) ¹				
Brazil	12 (7) ¹	-6 (-5) ¹	-16 (-15) ¹				
Canada	16 (10) ¹	4 (1) ¹	1 (1) ¹				
Colombia	14 (16) ¹	-5 (-1) ¹	-2 (0) ¹				
Costa Rica	12 (16) ¹	-7 (-6) ¹	7 (7) ¹				
Guatemala	9 (11) ¹	-2 (-1) ¹	O (O) ¹				
Mexico	15 (14) ¹	-3 (-3) ¹	-4 (-4) ¹				
Panama	18 (15) ¹	5 (-1) ¹	-6 (-7) ¹				
Peru	18 (18)¹	-1 (-1) ¹	-5 (-5) ¹				
United States	18 (14) ¹	3 (1) ¹	2 (2)1				
		-					
Asia Pacific							
Australia	8 (9) ¹	-3 (-1) ¹	3 (3) ¹				
China	13 (14)¹	-3 (-1)¹	1 (1) ¹				
Hong Kong	16 (15)¹	2 (-1) ¹	2 (2) ¹				
India	51 (46) ¹	6 (4) ¹	25 (25) ¹				
Japan	14 (16) ¹	-13 (-1) ¹	O (1) ¹				
New Zealand	26 (25) ¹	-3 (-1) ¹	5 (4) ¹				
Singapore	20 (19) ¹	2 (1) ¹	5 (5) ¹				
Taiwan	43 (38) ¹	4 (0)1	3 (3)1				
EMEA [†]							
Austria	4 (2) ¹	-2 (-1) ¹	-2 (-2) ¹				
Belgium	-2 (-1) ¹	-6 (-3) ¹	1 (1) ¹				
Bulgaria	14	0	0				
Czech Republic	3 (0)1	4 (O) ¹	1 (1) ¹				
Finland	6	-3	1				
France	1 (-1) ¹	2 (0) ¹	O (O) ¹				
Germany	6 (5) ¹	-2 (-2) ¹	1 (1) ¹				
-							
Greece	13 (8) ¹	5 (3)1	10 (10)1				
Hungary	10 (9)1	2 (3)1	10 (10)1				
Ireland	3 (2)1	-1 (0) ¹	8 (9)1				
Israel	7	-6	-3				
Italy Notherlands	-5 (-8) ¹	-1 (-2) ¹	2 (2)1				
Netherlands	0 (-1) ¹	-1 (-2) ¹	2 (2)1				
Norway	7 (5)1	1 (-1) ¹	1 (1)1				
Poland	9 (4)1	1 (-3) ¹	2 (2)1				
Romania	16 (9) ¹	1 (0)1	6 (3) ¹				
Slovakia	5	3	4				
Slovenia	10	-3	3				
South Africa	11 (8) ¹	11 (4) ¹	12 (7) ¹				
Spain	5 (2)1	1 (-1) ¹	7 (8)1				
Sweden	6 (5)1	2 (3)1	5 (5)1				
Switzerland	2 (3)1	-4 (-2) ¹	3 (3)1				
Turkey	26	0 (4)1	2				
UK	9 (8)1	2 (1) ¹	3 (3) ¹				



^{1.} Number in parentheses is the Net Employment Outlook when adjusted to remove the impact of seasonal variations in hiring activity. Please note that this data is not available for all countries as a minimum of 17 quarters worth of data is required.



^{*} Indicates unadjusted data.

The Manpower Employment Outlook Survey for the third quarter of 2014 is based on interviews with over 65,000 employers in 42 countries and territories. The quarterly research conducted by ManpowerGroup measures employer hiring plans* in the world's major labor markets. Employers were asked "How do you anticipate total employment at your location to change in the three months to the end of September 2014 as compared to the current quarter?"

According to the third-quarter research, opportunities for job seekers across global labor markets are expected to remain mostly positive with few overall signs that hiring intentions are decisively trending in one direction or another. Staffing levels are expected to increase in 37 of the 42 countries and territories, compared with 38 of 42 in the second quarter. The strongest hiring plans across the globe are reported by employers in India, Taiwan, Turkey, New Zealand and Singapore. The weakest—and only negative—third-quarter forecasts are reported by employers in Italy, Belgium, France and the Netherlands.

Overall, the forecasts are generally softer across the globe when compared to Q2 2014, but mostly stronger in year-over-year comparisons. Outlooks strengthen in only 11 of 42 countries and territories when compared quarter-over-quarter and weaken in 24. When compared to Q3 2013, hiring intentions strengthen in 32 countries and territories and decline in only six. Meanwhile, Outlooks in each of the G7 countries improve slightly or remain relatively stable in comparison with last year at this time.

Employers in each of the 10 countries surveyed in the Americas region forecast staffing level increases in the July-September time frame. When compared with the previous quarter, hiring plans improve in three countries but decline in seven. Year-over-year, the Net Employment Outlook is stronger in four countries, weaker in four and unchanged in two. Employers in Peru report the region's most optimistic third-quarter hiring prospects. And for the first time since the survey started in Brazil in Quarter 4 2009, employers there report the least optimistic Outlook in the Americas.

Payroll growth is expected in all eight Asia Pacific countries and territories during the next three months. Weaker Net Employment Outlooks are reported in five countries and territories when compared with the previous quarter, with employers in two countries reporting stronger hiring prospects. When compared to last year at this time, hiring plans improve in all eight countries and territories. The strongest labor market is expected in India, while for the ninth consecutive quarter the region's weakest job opportunities are expected in Australia.

Employers in 19 of 24 countries in the Europe, Middle East & Africa (EMEA) region forecast job gains in the next three months. Hiring prospects improve in six countries quarter-over-quarter, but decline in 12. The Outlook is stronger in 20 countries when compared year-over-year, declines in two and is unchanged in two. Employers in Turkey report the most optimistic hiring intentions in the region. And for the fifth consecutive quarter, the region's weakest Outlook is reported by employers in Italy.

Full survey results for each of the 42 countries and territories included in this quarter's survey, plus regional and global comparisons, can be found at http://manpowergroup.com/press/meos_landing.cfm.

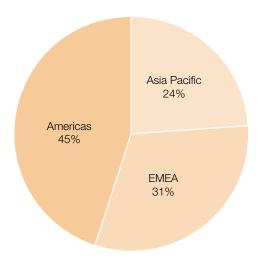
Examine and compare the latest survey data for all 42 countries and territories with the Manpower Employment Outlook Survey Explorer. The Explorer makes it easy to navigate current hiring trends and historical labor market data. Visit http://www.manpowergroupsolutions.com/DataExplorer/.

The next Manpower Employment Outlook Survey will be released on 9 September 2014 to report hiring expectations for the fourth quarter of 2014.

^{*} Commentary is based on seasonally adjusted data where available. Data is not seasonally adjusted for Bulgaria, Finland, Israel, Slovakia, Slovenia and Turkey.

Survey Respondents by Region

For the Quarter 3 2014 research ManpowerGroup surveyed more than 65,000 human resources directors and senior hiring managers from public and private organizations worldwide: 45% of respondents come from 10 countries in the Americas; 24% from eight countries and territories across Asia Pacific; and 31% from 24 countries in EMEA.



International Comparisons - Asia Pacific

ManpowerGroup interviewed over 15,500 employers throughout the Asia Pacific region to measure hiring plans in Quarter 3 2014.

Job prospects remain positive across the region, with employers in India, Taiwan and New Zealand once again reporting the strongest hiring plans. Outlooks weaken by varying degrees in five of the eight countries and territories in a quarter-over-quarter comparison, but strengthen in all countries and territories when compared year-over-year.

As they did three months ago, employers in India report the most optimistic forecast among all 42 countries and territories participating in the survey. More than half of Indian employers surveyed plan to add to their workforces in the July-September time frame, and hiring intentions climb sharply in all industry sectors and in most regions compared to last year at this time. Competition for talent remains intense among BFSI, FMCG and IT/ITes employers, and continuing expansion of manufacturing activity is expected to further boost demand for engineers.

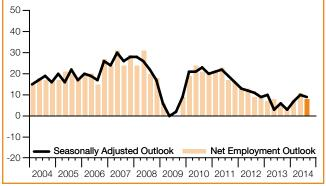
A similarly robust hiring pace is expected in Taiwan. Nearly one in two employers expect to add to their workforce in the next three months, with employers in the Finance, Insurance & Real Estate sector reporting their strongest forecast since Taiwan launched the survey in Quarter 2 2005. New Zealand's Finance, Insurance & Real Estate sector is also expected to provide more opportunities for job seekers with employers reporting the strongest forecast since the survey was launched in Quarter 2 2004.

Meanwhile, the forecast in China remains little changed from the prior quarter and last year at this time. The hiring pace is expected to remain steady with positive forecasts reported in all industry sectors and regions. However, current trends appear directionless amid continuing signs of weaker domestic demand and ongoing uncertainty associated with the country's shift from the traditional growth engines of export and investment to a service- and consumption-driven market.

The Outlook in Japan remains upbeat and relatively stable in comparison to both the previous quarter and twelve months ago. Employers report positive forecasts in all industry sectors and regions, particularly in the Mining & Construction sector where employer confidence climbs for the third consecutive quarter to its strongest level since the Japanese survey started in Quarter 3 2003. And according to ManpowerGroup's 2014 Talent Shortage Survey, skills gaps remain widespread throughout the country where more than eight in 10 Japanese employers—the highest proportion across the globe—report that a lack of candidates with suitable employability skills makes it difficult to fill certain positions.

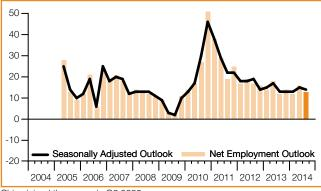
Elsewhere in the region, Outlooks remain positive. Employer confidence remains relatively stable from three months ago in both Hong Kong and Singapore. And although the region's weakest hiring pace is expected in Australia, hiring plans improve slightly from year-ago levels with job seekers expected to benefit from continuing favorable forecasts in the Services, the Finance, Insurance & Real Estate and the Wholesale & Retail Trade sectors.

Australia



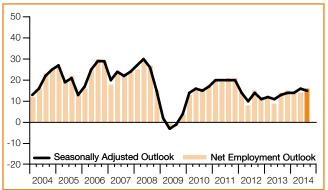
No bar indicates Net Employment Outlook of zero.

China



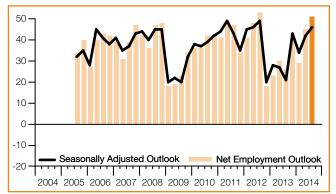
China joined the survey in Q2 2005.

Hong Kong



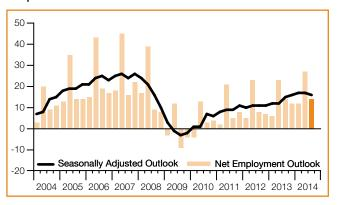
No bar indicates Net Employment Outlook of zero.

India

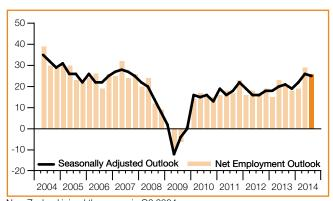


India joined the survey in Q3 2005.

Japan

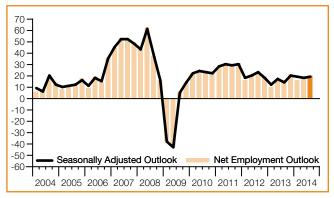


New Zealand

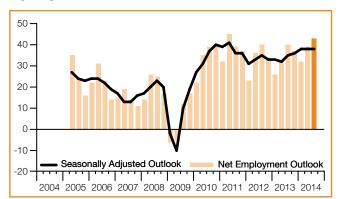


New Zealand joined the survey in Q2 2004. No bar indicates Net Employment Outlook of zero.

Singapore



Taiwan



Taiwan joined the survey in Q2 2005.

International Comparisons - Americas

ManpowerGroup interviewed nearly 30,000 employers from 10 countries throughout North, Central and South America to measure anticipated hiring activity for Quarter 3 2014. Positive hiring plans are reported by employers in each country. However, the overall trend is mixed with Outlooks declining by varying margins from Quarter 2 2014 in seven countries and improving in only three. The year-over-year comparison is more evenly mixed with Outlooks improving by varying degrees in four countries, declining in four and remaining unchanged in two.

Opportunities for job seekers are expected to be strongest in Peru where more than one of every four employers surveyed plans to add to their payrolls in the July-September time frame. Additionally, ManpowerGroup's 2014 Talent Shortage Survey indicates that more than two out of three Peruvian employers are encountering difficulties in their search for suitable employees, with particular shortages noted among skilled trades workers and technicians. Opportunities for job seekers are expected to be especially bright in the Mining sector where the ongoing recovery of international mineral prices continues to boost employer confidence. Employers in Peru's Finance, Insurance & Real Estate sector are also anticipating strong hiring activity in the next three months.

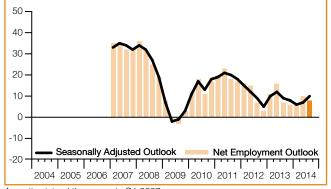
A less optimistic trend is evident in Brazil where the Outlook has now declined steadily for 11 consecutive quarters. Hiring plans remain positive in most industry sectors and all regions. However, for the first time the country's employers report the Americas region's

weakest hiring intentions. They are also reporting the country's weakest overall Net Employment Outlook since the survey was launched in Brazil in Quarter 4 2009. An active hiring pace is still expected in the Services sector where more than one in three employers say they intend to add staff in the July-September time frame. But the Brazilian survey results are broadly weaker and the forecasts in most sectors and regions decline by considerable margins in year-over-year comparisons. The downturn is most pronounced in the Manufacturing and Agricultural sectors where employers report their first negative forecasts since the survey's inception.

The Outlook remains upbeat in the United States and employer optimism is now the strongest in more than six years. Employers in the Leisure & Hospitality sector expect the most active hiring pace, while opportunities for job seekers may also pick up slightly in the Education & Health Services sector and the Professional & Business Services sector. Meanwhile, the hiring pace in Mexico is expected to lag with Outlooks declining in most sectors and regions in both quarter-over-quarter and year-over-year comparisons.

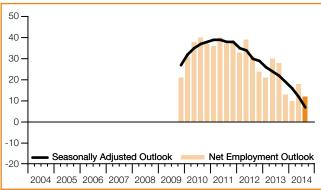
Canada's Outlook remains upbeat fueled in part by moderate quarter-over-quarter gains in the Manufacturing-Durables, Transportation & Utilities and Public Administration sectors. A stronger hiring pace is also expected in Argentina as employer forecasts in both the Finance, Insurance & Real Estate and the Manufacturing sectors climb sharply from three months ago.

Argentina



Argentina joined the survey in Q1 2007.

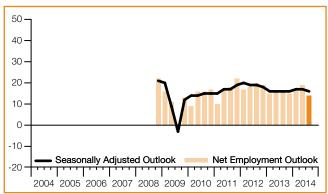
Brazil



Brazil joined the survey in Q4 2009.

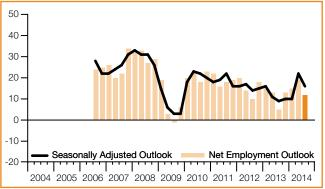
Canada

Colombia



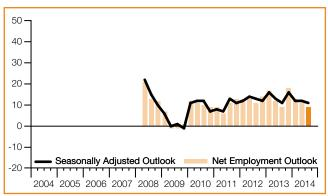
Colombia joined the survey in Q4 2008.

Costa Rica



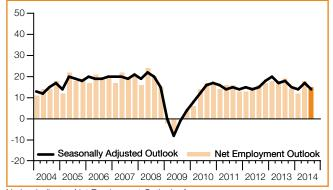
Costa Rica joined the survey in Q3 2006.

Guatemala



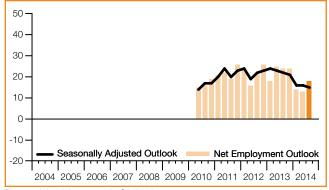
Guatemala joined the survey in Q2 2008.

Mexico



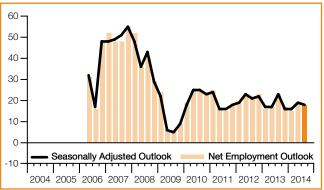
No bar indicates Net Employment Outlook of zero.

Panama



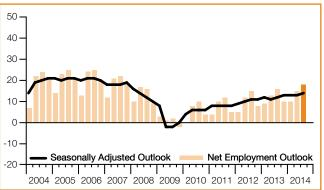
Panama joined the survey in Q2 2010.

Peru



Peru joined the survey in Q2 2006.

USA



International Comparisons - EMEA

Over 20,000 employers in 24 countries in the Europe, Middle East and Africa (EMEA) region were surveyed to measure anticipated hiring activity for Quarter 3 2014.

Third-quarter survey results are mixed. Positive Outlooks are reported in 19 of 24 countries, compared to 21 of 24 in the April-June time frame. Outlooks improve in only six countries in a quarter-over-quarter comparison, but improve in 20 countries year-over-year. Hiring plans also remain positive in Greece, Ireland and Spain, continuing a pattern that suggests employer confidence is stabilizing in the wake of a prolonged period of pessimistic, post-recession forecasts. However, weak hiring plans continue to challenge job seekers in Italy, while the forecasts in both Belgium and the Netherlands turn slightly negative once again.

Third-quarter hiring plans are strongest in Turkey, Bulgaria and Slovenia. The weakest—and only negative—forecasts are reported by employers in Italy, Belgium, France and the Netherlands.

Turkey's Outlook is unchanged in comparison to the second-quarter report, and the hiring pace is expected to remain active with one out of three employers surveyed planning to add to their payrolls during the third quarter. Considerable year-over-year improvements in the Manufacturing, Restaurants & Hotels, Construction and Pharmaceuticals industry sectors are further boosting the country's solid forecast, with Pharmaceutical sector employers reporting their strongest hiring plans since Turkey launched the survey in Quarter 1 2011.

Job seekers in the United Kingdom are likely to benefit from the country's strongest forecast since Quarter

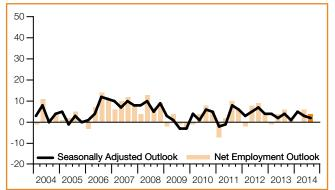
1 2008. Workforce gains are forecast in eight of nine industry sectors and in 11 of 12 regions for the upcoming quarter, with upbeat forecasts reported in both the Finance & Business Services and the Mining & Quarrying sectors.

French employers anticipate subdued third-quarter labor market activity. Nine out of 10 employers indicate they will make no changes to their current payrolls in the months ahead. However, prospects for additional employment opportunities appear weak as employer hiring intentions remain negative for the second consecutive quarter.

Similarly, the labor market in Germany is expected to be relatively quiet in the July-September time frame. Nearly nine out of 10 employers intend to keep their current staffing levels unchanged, with the strongest opportunities for job seekers expected in the Finance & Business Services sector as well as the Construction sector where the Outlook has climbed steadily for four consecutive quarters.

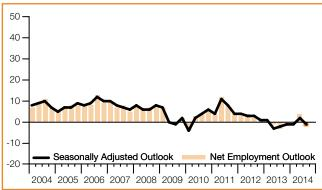
Elsewhere in the region, Eastern European Outlooks are mostly positive, highlighted by opportunities in the Construction sector in Hungary and the Manufacturing sector in Romania. In the Scandinavian region, hiring plans in Sweden are expected to strengthen moderately both quarter-over-quarter and year-over-year. Meanwhile, employers in South Africa report their strongest forecast in four years with gains registered in all industry sectors in comparison to both the prior quarter and last year at this time.

Austria

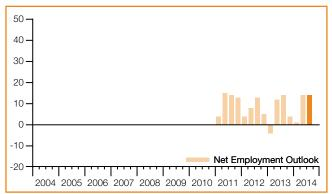


No bar indicates Net Employment Outlook of zero.

Belgium

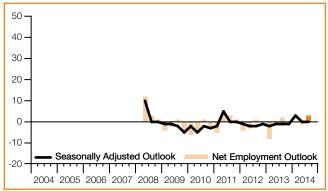


Bulgaria



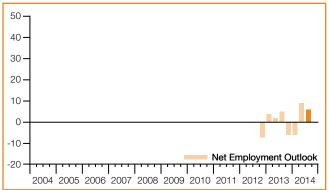
Bulgaria joined the survey in Q1 2011.

Czech Republic



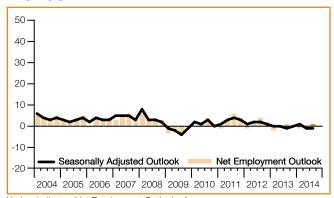
Czech Republic joined the survey in Q2 2008. No bar indicates Net Employment Outlook of zero.

Finland



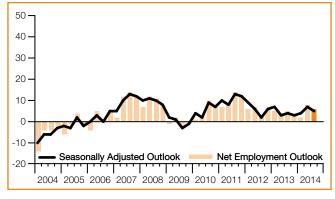
Finland joined the survey in Q4 2012.

France

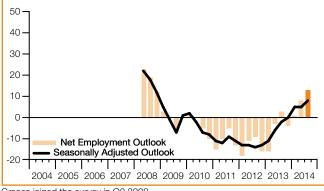


No bar indicates Net Employment Outlook of zero.

Germany

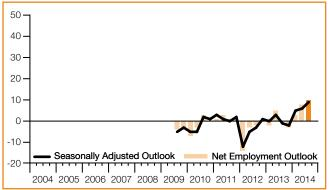


Greece



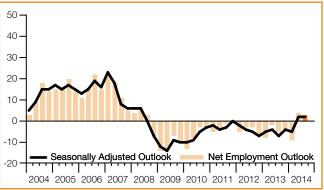
Greece joined the survey in Q2 2008. No bar indicates Net Employment Outlook of zero.

Hungary

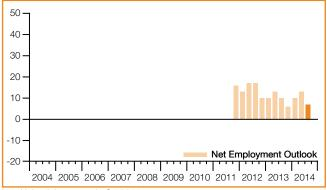


Hungary joined the survey in Q3 2009. No bar indicates Net Employment Outlook of zero.

Ireland

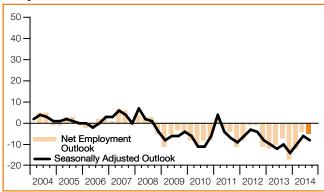


Israel



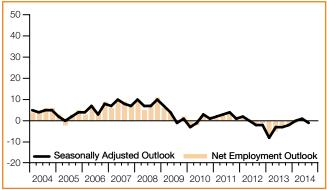
Israel joined the survey in Q4 2011.

Italy



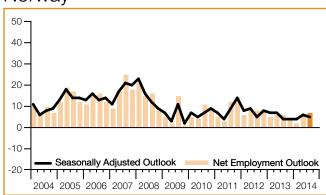
No bar indicates Net Employment Outlook of zero.

Netherlands

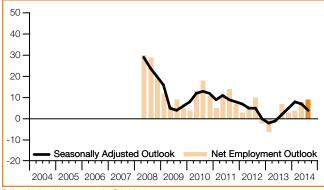


No bar indicates Net Employment Outlook of zero.

Norway

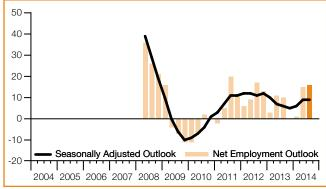


Poland



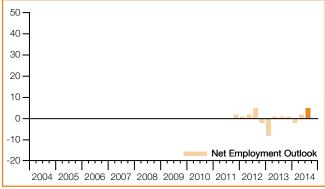
Poland joined the survey in Q2 2008. No bar indicates Net Employment Outlook of zero.

Romania



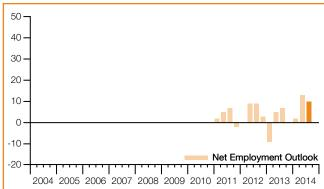
Romania joined the survey in Q2 2008. No bar indicates Net Employment Outlook of zero.

Slovakia



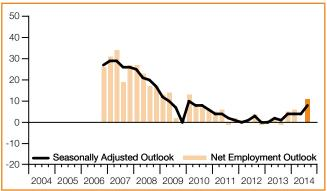
Slovakia joined the survey in Q4 2011.

Slovenia



Slovenia joined the survey in Q1 2011. No bar indicates Net Employment Outlook of zero.

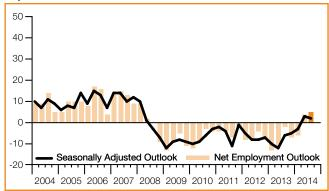
South Africa



South Africa joined the survey in Q4 2006.

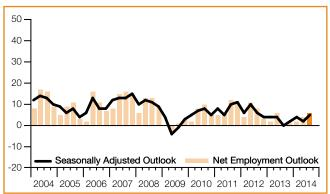
No bar indicates Net Employment Outlook of zero.

Spain



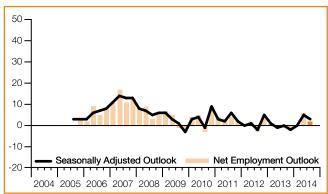
No bar indicates Net Employment Outlook of zero.

Sweden



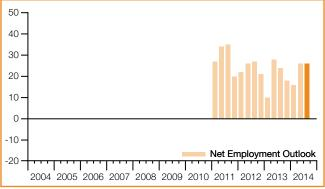
No bar indicates Net Employment Outlook of zero.

Switzerland



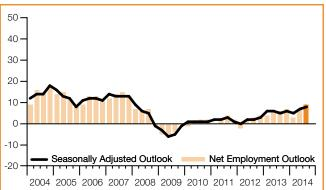
Switzerland joined the survey in Q3 2005. No bar indicates Net Employment Outlook of zero.

Turkey



Turkey joined the survey in Q1 2011.

UK



About the Survey

The Manpower Employment Outlook Survey is conducted quarterly to measure employers' intentions to increase or decrease the number of employees in their workforces during the next quarter. ManpowerGroup's comprehensive forecast of employer hiring plans has been running for more than 50 years and is one of the most trusted surveys of employment activity in the world. Various factors underpin the success of the Manpower Employment Outlook Survey:

Unique: It is unparalleled in its size, scope, longevity and area of focus.

Projective: The Manpower Employment Outlook Survey is the most extensive, forward-looking employment survey in the world, asking employers to forecast employment over the next quarter. In contrast, other surveys and studies focus on retrospective data to report on what occurred in the past.

Independent: The survey is conducted with a representative sample of employers from throughout the countries and territories in which it is conducted. The survey participants are not derived from ManpowerGroup's customer base.

Robust: The survey is based on interviews with over 65,000 public and private employers across 42 countries and territories to measure anticipated employment trends each quarter. This sample allows for analysis to be performed across specific sectors and regions to provide more detailed information.

Focused: For more than five decades the survey has derived all of its information from a single question.

Survey Question

For the 3Q 2014 research, all employers participating in the survey worldwide are asked the same question, "How do you anticipate total employment at your location to change in the three months to the end of September 2014 as compared to the current quarter?"

Methodology

The Manpower Employment Outlook Survey is conducted using a validated methodology, in accordance with the highest standards in market research. The research team for the 42 countries and territories where the survey is currently conducted includes ManpowerGroup's internal research team and Infocorp Ltd. The survey has been structured to be representative of each national economy. The margin of error for all national, regional and global data is not greater than +/- 3.9%.

Net Employment Outlook

Throughout this report, we use the term "Net Employment Outlook." This figure is derived by taking the percentage of employers anticipating an increase in hiring activity and subtracting from this the percentage of employers expecting to see a decrease in employment at their location in the next quarter. The result of this calculation is the Net Employment Outlook. Net Employment Outlooks for countries and territories that have accumulated at least 17 quarters of data are reported in a seasonally adjusted format unless otherwise stated.

Seasonal Adjustment

Seasonal adjustments have been applied to the data for Argentina, Australia, Austria, Belgium, Brazil, Canada, Colombia, Costa Rica, China, the Czech Republic, France, Germany, Greece, Guatemala, Hong Kong, Hungary, India, Ireland, Italy, Japan, Mexico, Netherlands, New Zealand, Norway, Panama, Peru, Poland, Romania, Singapore, South Africa, Spain, Sweden, Switzerland, Taiwan, the United Kingdom and the United States to provide additional insight into the survey data. These adjustments make it possible to review the data without the employment fluctuations that normally occur at the same time each year, thus providing a clearer picture of the data over time. ManpowerGroup intends to add seasonal adjustments to the data for other countries in the future, as more historical data is compiled. Note that in Quarter 2 2008, ManpowerGroup adopted the TRAMO-SEATS method of seasonal adjustment for data.

History of the Survey

- 1962 First generation of the Manpower Employment Outlook Survey launched in the United States and Canada.
- 1966 ManpowerGroup's United Kingdom operation launches the equivalent of the United States survey, naming the report the Quarterly Survey of Employment Prospects. The survey adopts the same forward looking research format as the United States survey and is the first of its kind in Europe.
- 1976 Second generation of the Manpower Employment Outlook Survey launched in the United States and Canada. Research methodology is updated to evolve with advancements in the field of market research.
- 2002 ManpowerGroup United Kingdom's Quarterly Survey of Employment Prospects is updated to adopt an enhanced research methodology. ManpowerGroup's operations in Mexico and Ireland launch the survey in their respective countries.
- 2003 Third generation of the Manpower Employment Outlook Survey is launched, expanding the program to a total of 18 countries and territories worldwide: Australia, Austria, Belgium, Canada, France, Germany, Hong Kong, Ireland, Italy, Japan, Mexico, Netherlands, Norway, Singapore, Spain, Sweden, the United Kingdom and the United States.
- 2004 ManpowerGroup operations in New Zealand launch the Manpower Employment Outlook Survey.
- 2005 ManpowerGroup operations in China, India, Switzerland, and Taiwan launch the Manpower Employment Outlook Survey.
- 2006 ManpowerGroup operations in Costa Rica and Peru join the survey program. Surveys in Australia, Austria, Belgium, France, Germany, Hong Kong, Ireland, Italy, Japan, Mexico, Netherlands, Norway, Singapore, Spain and Sweden add seasonally adjusted data in the fourth quarter. ManpowerGroup operations in South Africa launch the Manpower Employment Outlook Survey.
- 2007 ManpowerGroup operations in Argentina join the Manpower Employment Outlook Survey. The survey in New Zealand adds seasonally adjusted data in the fourth quarter.

- 2008 ManpowerGroup operations in Colombia, the Czech Republic, Greece, Guatemala, Poland and Romania join the survey program. China and Taiwan add seasonally adjusted data in the second quarter. India and Switzerland add seasonally adjusted data in the third quarter.
- 2009 ManpowerGroup operations in Hungary and Brazil launch the Manpower Employment Outlook Survey.
- 2010 ManpowerGroup's Panama operation launches the Manpower Employment Outlook Survey, expanding the program total to 36 countries and territories worldwide. Peru adds seasonally adjusted data in the second quarter. Costa Rica adds seasonally adjusted data in the fourth quarter.
- 2011 Beginning in the first quarter, operations in Bulgaria, Slovenia and Turkey join the Manpower Employment Outlook Survey. Seasonally adjusted data is added in the first quarter for Argentina and South Africa. Israel and Slovakia launch the Manpower Employment Outlook Survey in the fourth quarter.
- 2012 Beginning in the second quarter, ManpowerGroup operations in the Czech Republic, Greece, Guatemala, Poland and Romania initiate reporting of seasonally adjusted data. ManpowerGroup's operation in Finland joins the survey in the fourth quarter. Seasonal variations are also removed from Colombian data for the first time.
- 2013 ManpowerGroup Hungary operation begins reporting seasonally adjusted data in the third quarter and the Brazil operation begins reporting seasonally adjusted data in the fourth quarter.
- 2014 Survey data for Panama is seasonally adjusted for the first time in the second guarter.

About ManpowerGroupTM

ManpowerGroup™ (NYSE: MAN) has been the world's workforce expert, creating innovative workforce solutions, for more than 65 years. As workforce experts, we connect more than 600,000 men and women to meaningful work across a wide range of skills and industries every day. Through our ManpowerGroup family of brands — Manpower®, Experis™, Right Management® and ManpowerGroup™ Solutions— we help more than 400,000 clients in 80 countries and territories address their critical talent needs, providing comprehensive solutions to resource, manage and develop talent. In 2014, ManpowerGroup was named one of the World's Most Ethical Companies for the fourth consecutive year and one of Fortune's Most Admired Companies, confirming our position as the most trusted and admired brand in the industry. See how ManpowerGroup makes powering the world of work humanly possible: www.manpowergroup.com.

ManpowerGroup Services India Pvt. Ltd.

First Floor, Building 10-B DLF Cyber City Gurgaon- 122002 Haryana, India

Tel: 1800 4194 001

enquires@manpower.co.in www.manpowergroup.co.in

© 2014, ManpowerGroup. All rights reserved.